Vent A cleaner, safer home environment

Creating the healthiest kitchen setting for Kiwis is our focus. Parmco's high performance, quiet and stylish ventilation options allow you to entertain family and friends in a cleaner atmosphere. From canopies, to rangehoods, to concealed power paks and riser units, trust Parmco to deliver healthier solutions for your kitchen.



Glass







900MM CURVED GLASS CANOPY T4-11GLA-9L


Canopies

Box



SLIMLINE DIGIMAX BOX CANOPY RLCD-6G-1000L

1000M3/hour 600MM



600MM STAINLESS STEEL DIGIMAX LCD BOX CANOPY RLCD-6G-1000L

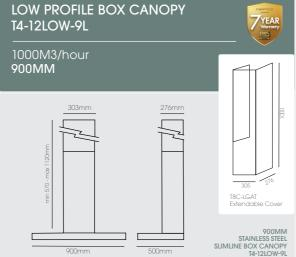
	T4-11GLA-6L	T4-11GLA-9L		RLCD-6G-1000L	RLCD-9G-100
ED SETTINGS:	***	***	SPEED SETTINGS:	***	***
DISE:	63dB	63dB	NOISE:	63dB	63dB
ANOPY STYLE:	Curved glass	Curved glass	CANOPY STYLE:	LCD Low profile box	LCD Low profile
EMOTE MOTOR COMPATIBLE:	 ✓ 		REMOTE MOTOR COMPATIBLE:		
EMOVABLE GREASE FILTERS:	 ✓ 	 ✓ 	REMOVABLE GREASE FILTERS:	V	 ✓
ED LIGHTS:	 ✓ 	 ✓ 	LED LIGHTS:	V	v
CAN BE RECIRCULATED:	 ✓ 	 ✓ 	CAN BE RECIRCULATED:	V	v
XTENDABLE CHIMNEY:	 ✓ 	 ✓ 	EXTENDABLE CHIMNEY:		
50MM DUCTING:	 ✓ 		150MM DUCTING:	V	V
DIGITAL DISPLAY:			DIGITAL DISPLAY:	V	V
OUCH CONTROLS:			TOUCH CONTROLS:	 ✓ 	v
IMER:			TIMER:	 ✓ 	V



Box

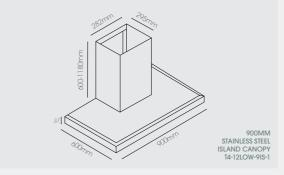












	T4-12LOW-6L	T4-12LOW-9L	T4-12LOW-9IS-1
SPEED SETTINGS:	* * *	***	***
NOISE:	63dB	63dB	62dB
CANOPY STYLE:	Low profile box	Low profile box	Island mounted
			Low profile box
REMOTE MOTOR COMPATIBLE:		 Image: A start of the start of	
REMOVABLE GREASE FILTERS:	✓	v	v
LED LIGHTS:	✓	✓	v
CAN BE RECIRCULATED:	 ✓ 	v	
EXTENDABLE CHIMNEY:	 ✓ 	v	v
150MM DUCTING:	✓	✓	✓
DIGITAL DISPLAY:			
TOUCH CONTROLS:			
TIMED			

UPGRADE TO OUR NEW BAFFLE FILTERS

Parmoo's stainless steel Baffle Filters are engineered with precision to deliver a highvelocity airflow, thereby furnishing an effective anti-dipping mechanism when confronted with high-heat culinary endeavors. These meticulously designed filters feature strategically positioned openings that adeptly capture grease, while also facilitating effortless maintenance and cleaning.

Furthermore, the filters' sophisticated aesthetics enhance your kitchen's ambiance by imbuing it with a distinct commercial allure. Elevate your culinary space with Parmco's stainless steel Baffle Filters, where form seamlessly complements function.



CODE	MODEL AVAILABILITY
YA201011100006	RCAN-6S
	T4-12LOW-6L
	RLCD-6G
YA201011100009	RCAN-9S
	T4-12LOW-9L
	RLCD-9G
YA201011100014	T4-12LOW-9IS-1

45

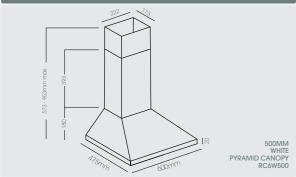
Pyramid



ZYEAR Warranty

STYLELINE 550 CANOPY RC6W500

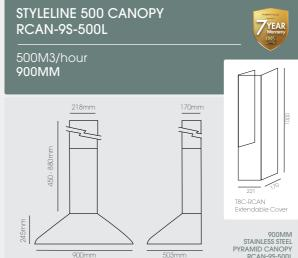
500M3/hour 600MM











	RC6W500	RCAN-6S / W-500L
SPEED SETTINGS:	***	***
NOISE:	58dB	48dB
CANOPY STYLE:	Pyramid	Pyramid
REMOTE MOTOR COMPATIBLE:		✓
REMOVABLE GREASE FILTERS:	 ✓ 	✓
LED LIGHTS:	 ✓ 	✓
CAN BE RECIRCULATED:	 ✓ 	 ✓
EXTENDABLE CHIMNEY:	 ✓ 	🗸 (stainless steel only)
150MM DUCTING:	 ✓ 	✓
DIGITAL DISPLAY		
TOUCH CONTROLS:		
TIMER:		

	RCAN-9S-500L	RCAN-9S-1000L
SPEED SETTINGS:	***	***
NOISE:	67dB	63dB
CANOPY STYLE:	Pyramid	Pyramid
REMOTE MOTOR COMPATIBLE:		 ✓
REMOVABLE GREASE FILTERS:	 ✓ 	 ✓
LED LIGHTS:	 ✓ 	 ✓
CAN BE RECIRCULATED:	 ✓ 	 ✓
EXTENDABLE CHIMNEY:	 ✓ 	 ✓
150MM DUCTING:	 ✓ 	 ✓
DIGITAL DISPLAY:		
TOUCH CONTROLS:		
TIMER:		

Pyramid



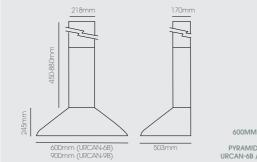


TIMER:



UNBRANDED LIFESTYLE 1000 CANOPY URCAN-6B / 9B-1000L

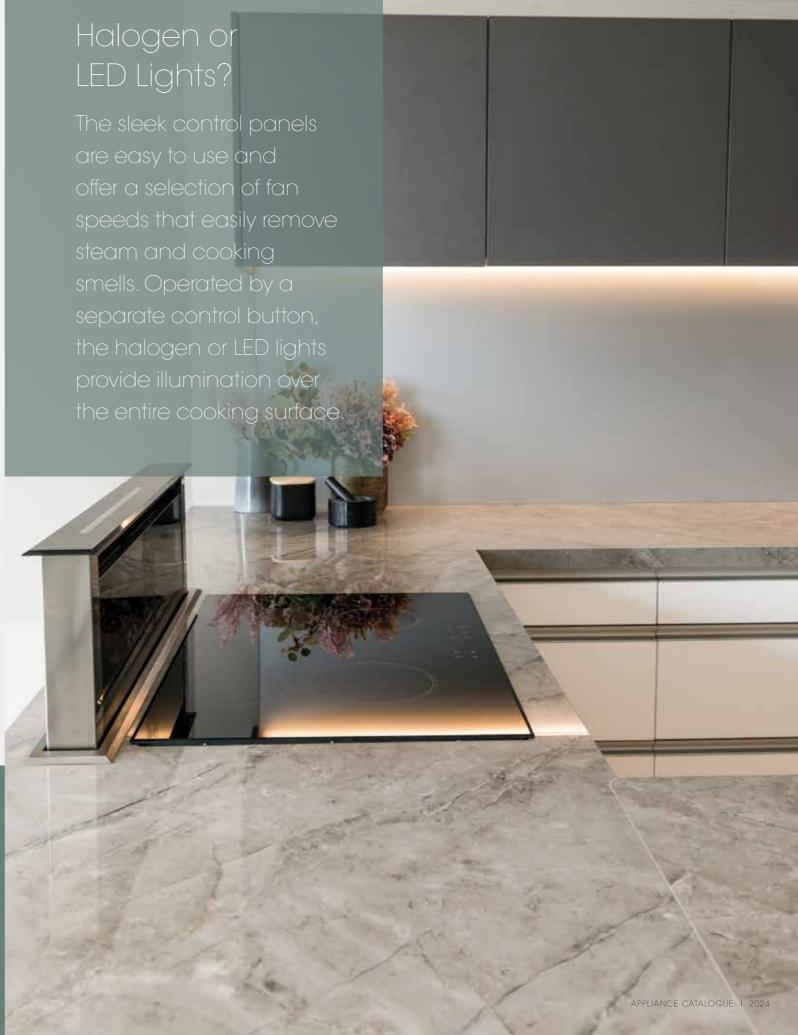
1000M3/hour 600MM / 900MM



600MM / 900MN BLACK PYRAMID CANOPY URCAN-68 / 9B-1000L

TYEAR Worrouty

	RCAN-6S / W-1000L	URCAN-6B / 9B-1000L
SPEED SETTINGS:	***	***
NOISE:	63dB	63dB
CANOPY STYLE:	Pyramid	Pyramid
REMOTE MOTOR COMPATIBLE:	V	
REMOVABLE GREASE FILTERS:	 ✓ 	 ✓
LED LIGHTS:	 ✓ 	V
CAN BE RECIRCULATED:	V	v
EXTENDABLE CHIMNEY:	🗸 (Stainless Steel or	ly)
150MM DUCTING:	 ✓ 	 ✓
DIGITAL DISPLAY:		
TOUCH CONTROLS:		

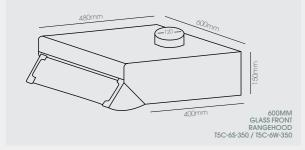





Rangehoods

Inbuilt










Inbuilt - Black Glass



SPEED SETTINGS:	T5C-6S-350 / T5C-6W-350 ***	T7-6S-4 / T7-9S-4 ***
NOISE:	68dB	63dB
RANGEHOOD STYLE:		Integrated
DUCTING:	120mm	150mm
CAN BE RECIRCULATED:	 ✓ 	v
REMOTE MOTOR COMPATIBLE:		 ✓
FULL WIDTH REMOVABLE GREASE FILTERS:	 ✓ 	v
LIGHTS:	Incandescent	LED
VENTED:	Top or rear	Тор

	ĸ
SPEED SETTINGS:	
NOISE:	
RANGEHOOD STYLE:	lr
DUCTING:	
CAN BE RECIRCULATED:	
REMOTE MOTOR COMPATIBLE:	
FULL WIDTH REMOVABLE GREASE FILTERS:	
JGHTS:	
/ENTED:	

New Inbuilt Glass Turbo Paks

Elevate your kitchen to a realm of refined sophistication with Parmco's inbuilt glass Turbo Paks. These exquisite additions not only bestow an aura of timeless elegance upon your culinary space but also introduce unparalleled ease into the realm of kitchen maintenance. Crafted with meticulous attention to detail, the filter cover boasts an ingenious anti-dripping feature, ensuring your cooktop remains pristine and free from unwanted drips at all times.

Discover the epitome of kitchen luxury with Parmco's inbuilt glass Turbo Paks, where beauty meets practicality in harmonious design.



-

63dB tegrated 150mm ✓

> LED Top

RT9G1000

**** 63dB Integrated 150mm ✔

LED





Aluminium Filters?

The aluminium filters effectively catch grease and are designed to be easily removed and easily cleaned.

All Fully Removable


Aluminium Filters.

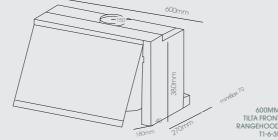


Rangehoods

Tilt Front







T1-6-3L

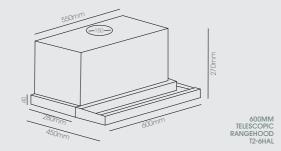
58dB
Tilt front
150mm
v
v
LED

Rangehoods

Telescopic



TELESCOPIC MILANO RANGEHOOD T2-6HAL 700M3/hour 600MM



SPEED SETTINGS:	T2-6HAL ***	T2-6-1L / T2-9-1L ***
NOISE:	60dB	60dB
RANGEHOOD STYLE:	Pull out under 150mm	Pull out under 125mm
CAN BE RECIRCULATED:	✓	v
REMOTE MOTOR COMPATIBLE:		
FULL WIDTH REMOVABLE GREASE FILTERS:	✓	v
LED LIGHTS:	✓	~



53



Ducting

Inbuilt

PARMCO DUCTING PACKS



EXPOSED REAR VENT KIT DPAKW150-1

DPAKW150-1		
AVAILABLE SIZES:	150mm	
COMPONENTS:	Semi rigid 1m	
	aluminium	
	Outlet with vanes	

CANOPY & RANGEHOOD OPTIONS

RECIRCULATING OP	TIONS:
------------------	--------

TPC T7-6TWIN, T5-6	TPC RB ⁰ T4-
TPC-AT 110 (LED models)	T7-
T2-6HAL, T2-6-1L, T2-9-1L, RBOX, RCAN, T4-11GLA-6L, T4-11GLA-9L, T4-12LOW-6L, T4-12LOW-9L, T7-6S-4, T7-9S-4, RLCD,	TPC T50
RLOW TPC-AT 152	TPC
R6-501-1, DD-700IB-IND	TPC

PC-AT 160 (Halogen models) BOX, RCAN, T4-12LOW, T4-11GLA,

4-11GLA-6, T2-6HA, RTEL, RLOW, RLCD 7-6S-3, T7-9S-3

PC-CB 5C-6S-350, T5C-6W-350

PC-CB02 -6-3L

PC-XB RC6W550



Rear-riser glass top

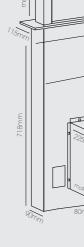
panel and touch control, you can enjoy the benefits of the perfect kitchen: no more clutter or For example you can design your even on an island bench. The rear-riser glides gently into odours and steam.

Downdrafts



600MM / 900MM DOWN DRAFT REAR RISER UNIT DD-600RR-G / DD-900RR-G

1000M3/hour 600MM / 900MM



Please refer to the installation manual for cutout guides.

Note: This unit is supplied with a remote motor kit which allows the fan motor to be placed up to 4.5 metres away from the downdraft. Ducting not supplied with unit.



800MM INDUCTION HOB WITH BUILT-IN DOWNDRAFT DDC800BI

600M3/hour 800MM

Please refer to the installation manual for cutout guides.

7YEAR

	DD-600RR-G / DD-900RR-G	DDC800BI
SIZE:	600mm / 900mm	800mm
TYPE OF DOWNDRAFT:	Rear-riser downdraff	Built-in downdraft
NOISE:		72db
SPEED SETTINGS:	****	***
REMOVABLE ALUMINIUM FILTER:	 ✓ 	 ✓
TIMER:		 ✓
TOUCH CONTROL:	 ✓ 	 ✓
CHILD LOCK:		 ✓
CARBON FILTER AVAILABLE:		
DURABLE STAINLESS STEEL:	 ✓ 	
AVAILABLE WITHOUT COOKTOP INTEGRATION:	v	
REMOTE MOTOR KIT SUPPLIED:	v	
INTEGRATED LED LIGHTS:	v	

